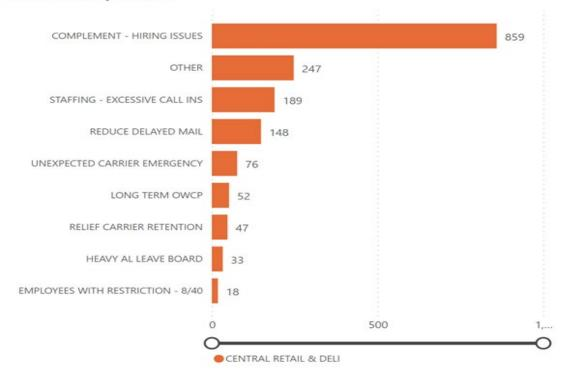
# **Results from March 10**

### Central

| Area                  | District   | Hours    |
|-----------------------|------------|----------|
| CENTRAL RETAIL & DELI | MN-ND      | 602.62   |
| CENTRAL RETAIL & DELI | WISCONSIN  | 404.25   |
| CENTRAL RETAIL & DELI | IA-NE-SD   | 175.33   |
| CENTRAL RETAIL & DELI | ILLINOIS 2 | 164.75   |
| CENTRAL RETAIL & DELI | KY-WV      | 76.08    |
| CENTRAL RETAIL & DELI | KS-MO      | 71.58    |
| CENTRAL RETAIL & DELI | INDIANA    | 62.67    |
| CENTRAL RETAIL & DELI | MICHIGAN 2 | 62.08    |
| CENTRAL RETAIL & DELI | OHIO 1     | 29.50    |
| CENTRAL RETAIL & DELI | ILLINOIS 1 | 16.20    |
| CENTRAL RETAIL & DELI | OHIO 2     | 5.75     |
| Total                 |            | 1,670.82 |

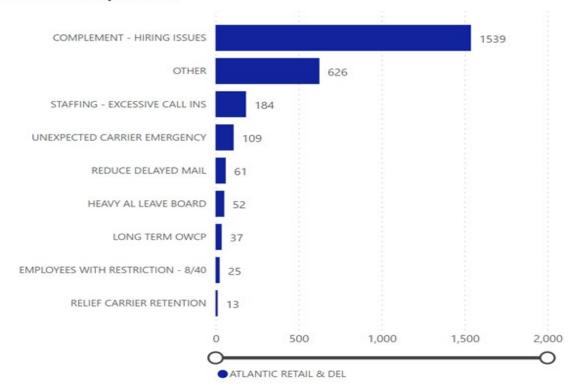
Total Hours by Reason



### **Atlantic**

| Area                  | District       | Hours ▼  |
|-----------------------|----------------|----------|
| ATLANTIC RETAIL & DEL | ME-NH-VT       | 1,201.95 |
| ATLANTIC RETAIL & DEL | NEW YORK 3     | 513.98   |
| ATLANTIC RETAIL & DEL | PENNSYLVANIA 1 | 233.17   |
| ATLANTIC RETAIL & DEL | NORTH CAROLINA | 221.88   |
| ATLANTIC RETAIL & DEL | MA-RI          | 185.83   |
| ATLANTIC RETAIL & DEL | DE-PA2         | 142.92   |
| ATLANTIC RETAIL & DEL | VIRGINIA       | 123.67   |
| ATLANTIC RETAIL & DEL | MARYLAND       | 22.25    |
| Total                 |                | 2,645.65 |

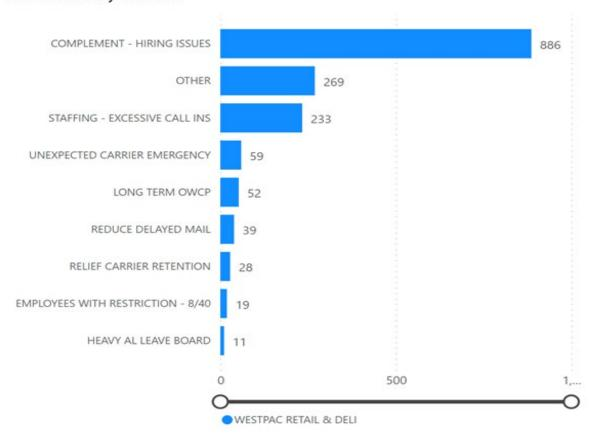
#### Total Hours by Reason



### WestPac

| Total                 |              | 1,596.82 |
|-----------------------|--------------|----------|
| WESTPAC RETAIL & DELI | CALIFORNIA 6 | 3.00     |
| WESTPAC RETAIL & DELI | CALIFORNIA 5 | 3.50     |
| WESTPAC RETAIL & DELI | HAWAII       | 4.00     |
| WESTPAC RETAIL & DELI | CALIFORNIA 3 | 11.00    |
| WESTPAC RETAIL & DELI | NV-UT        | 19.50    |
| WESTPAC RETAIL & DELI | CALIFORNIA 2 | 74.50    |
| WESTPAC RETAIL & DELI | CALIFORNIA 1 | 191.67   |
| WESTPAC RETAIL & DELI | CO-WY        | 263.33   |
| WESTPAC RETAIL & DELI | WASHINGTON   | 303.50   |
| WESTPAC RETAIL & DELI | ID-MT-OR     | 722.82   |
| Area                  | District     | Hours    |

Total Hours by Reason



## Southern

| Area                  | District       | Hours  |
|-----------------------|----------------|--------|
| SOUTHERN RETAIL & DEL | SOUTH CAROLINA | 64.83  |
| SOUTHERN RETAIL & DEL | AR-OK          | 56.17  |
| SOUTHERN RETAIL & DEL | AL-MS          | 52.33  |
| SOUTHERN RETAIL & DEL | TEXAS 1        | 41.42  |
| SOUTHERN RETAIL & DEL | TENNESSEE      | 40.58  |
| SOUTHERN RETAIL & DEL | FLORIDA 1      | 28.75  |
| SOUTHERN RETAIL & DEL | GEORGIA        | 18.00  |
| SOUTHERN RETAIL & DEL | LOUISIANA      | 8.83   |
| SOUTHERN RETAIL & DEL | TEXAS 3        | 6.00   |
| Total                 |                | 316.92 |

